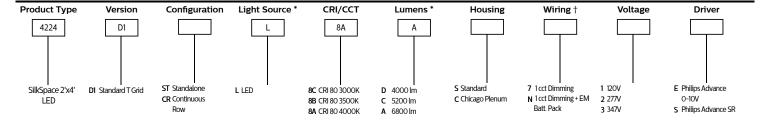


Philips Ledalite SilkSpace LED recessed combines LED Light Guide technology and Ledalite's revolutionary MesoOptics technology to deliver discrete, comfortable lighting with great performance and ultra low-glare.

Ordering guide



Upgrades & Accessories Please indicate with check mark.	Integrated Controls Please indicate with check mark.
Drywall Kit Trim Mount	Response Daylight Sensor Single Zone (DS)
Flex Whip (6' length)	Philips Actilume Occupancy Sensor (DO) (includes field commissionable daylight sensor)
Can be mounted to wood frame or with hanger wire	SpaceWise DT Occupancy & Daylight Sensor (SZ)









frame or with hanger wire

^{*} Nominal values within a range. Consult photometry data for exact color temp, lumens & distribution.
† Not all wiring types are available with all configurations. Consult Philips Ledalite for a complete list of available options.

SilkSpace

2'x4', 6800 lm 4000K

Housing

Sides and center spine: precision aluminum extrusion; end caps, back housing and driver cover: die-formed, 20 gauge cold-rolled steel, pre and post painted. Available in white. Multiple wire entrances are available (top or side) to allow continuous row mounting of fixtures.

Electrical

Factory pre-wired with driver safety disconnects. Dimming enabled as standard: 0-10V (1-100%). Philips Advance Xitanium Sensor Ready (SR), 5-100% (for SpaceWise). Output is Class 2 rated. Consult factory for a list of other options. LED boards and drivers are easily field replaceable, if required.

Lumen Maintenance

Lumen maintenance of the LEDs has been tested by the manufacturer in accordance with IESNA LM-80-08. At an ambient temperature of 25°C, the LED lumen maintenance expectation is L80(12K)>72,000h according to IES TM-21-11 Addendum A Reported methodology.

Controls

Available with the following integrated controls: Response daylight sensor (for single zone). Philips Actilume occupancy sensor (includes field commissionable daylight). SpaceWise DT occupancy & daylight sensor w/ advanced grouping & dwell time. SpaceWise DT commissioning via Android phone and Philips Field App. Compatible dimming wireless wall switches are available. For more information, please refer to www.philips.com/spacewise

Weight

Maximum 28lbs (2x4); 21lbs (1x4); 15lbs (2x2).

Mounting

Fixtures are factory pre-wired and tested for all circuits and emergency battery packs. Compatible with 15/16" lay-in acoustical ceilings using exposed grid suspension (NEMA type G). For 9/16" slot T-grid ceilings, fixture will sit 5/16" above bottom of Tee. Optional armored cable flex whips are supplied in 6' lengths.

Warranty

Five-year luminaire limited warranty including LED boards and driver.

USA: http://www.usa.lighting.philips.com/support/support/warranty

Canada: http://www.lighting.philips.ca/support/support/warranty

Certifications

SilkSpace luminaires are DesignLights Consortium® qualified. Please see the DLC QPL list for exact catalog numbers (http://www.designlights.org/QPL)

Environment

Rated for dry & damp locations in operating in ambient temperatures of 25 $\!^{\circ}\text{C}.$

General Notes

Many luminaire components, such as reflectors, refractors, lenses, sockets, lamp holders, and LEDs are made from various types of plastics which can be adversely affected by airborne contaminants. If sulfur based chemicals, petroleum based products, cleaning solutions, or other contaminants are expected in the intended area of use, consult factory for compatibility. Damage caused by sulfur, chlorine, petroleum based solution or other contaminants are not covered under warranty.

Optical System

The optical system is comprised of arrays of LEDs edgelighting a low profile light guide panel. The microstructured surface of the light guide panel optimizes the light extraction creating a homogenously luminous appearance. Light is then controlled by MesoOptics film suppressing the high-angle light creating an ultra lowglare bat-wing distribution.

Approvals

Certified to UL, CSA & IES Standards. City of Chicago Approved CCEA (housing option C).

Due to continuing product improvements, Philips Ledalite reserves the right to change the specifications without notice.

Options and Details

Mounting

Integrates with most common
T-Grid ceiling types



Works with 9/16" & 15/16" flat T-Grid ceilings

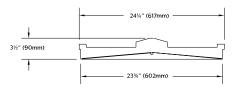
Flat T-Grid

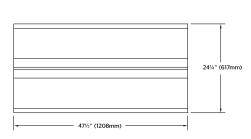


Can also be used with slot T-Grid ceilings. For 9/16" slot T-grid ceilings, fixture will sit 5/16" above bottom of T-Bar.

Cross Section

Lens View



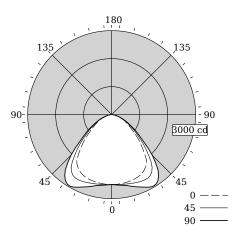





SilkSpace

2'x4', 6800 lm 4000K

Photometry



0% Up / 100% Down



Total Output	7093 lm
Efficacy	115.0 lm/W
ССТ	3787K
CRI	82
Distribution	0% Up / 100% Down
Spacing Criteria (0/90°)	1.37/1.65
UGR	18.2

UGR values measured at 4Hx8H, 0.25H

Fixture photometry has been conducted in accordance with IESNA LM-79-08

IES files for this and other photometric options can be downloaded online at www.lightingproducts.philips.com

Candela Distribution

Vertical		Zonal				
Angle	0	22.5	45	67.5	90	Lumens
0	2526	2526	2526	2526	2526	0
5	2522	2517	2531	2536	2548	242
15	2495	2507	2565	2620	2648	729
25	2426	2475	2627	2784	2850	1217
35	2241	2324	2579	2844	2943	1599
45	1638	1701	1906	2135	2226	1471
55	954	978	1059	1158	1202	970
65	509	524	555	583	597	559
75	212	217	229	242	249	249
85	40	43	49	55	59	58
90	0	0	0	0	0	0
95	0	0	0	0	0	0
105	0	0	0	0	0	0
115	0	0	0	0	0	0
125	0	0	0	0	0	0
135	0	0	0	0	0	0
145	0	0	0	0	0	0
155	0	0	0	0	0	0
165	0	0	0	0	0	0
175	0	0	0	0	0	0
180	0	0	0	0	0	0

Coefficients of Utilization (%)

RCR	Ceiling:	70		0	40	70	70	20	50	50	40	0
	Wall:	70	50	30	10	70	50	30	50	30	10	0
0		119	119	119	119	116	116	116	111	111	111	100
1		110	106	102	99	108	104	100	100	97	94	87
2		101	94	88	83	99	92	87	89	84	80	74
3		93	84	76	70	91	82	75	79	73	68	64
4		86	75	67	60	83	73	66	71	64	59	56
5		79	67	59	52	77	66	58	64	57	52	49
6		73	61	52	46	71	60	52	58	51	45	43
7		68	55	47	41	66	54	46	53	46	40	38
8		63	50	42	37	62	50	42	48	41	36	34
9		59	46	38	33	58	46	38	44	37	33	31
10		55	43	35	30	54	42	35	41	34	30	28

Avg. Luminance (cd/m2)

Vertical	Н	orizontal Ang	gle
Angle	0	45	90
55	2428	2696	3060
65	1758	1916	2063
75	1194	1293	1407
85	662	821	990

Electrical Specifications

Input Voltage	120V	277V
Input Power	61.7W	61.1W
Input Current	0.52A	0.22A
Power Factor	0.995	0.988
Total Harm. Distortion	8.5%	9.5%

Tested values – contact technical support for rated values. Off-state power zero unless certain controls are specified.

With SpaceWise DT, standby power <0.5W (120V) or <0.8W (277V).

© 2016 Philips Lighting Holding B.V. All rights reserved. Philips reserves the right to make changes in specifications and/or to discontinue any product at any time without notice or obligation and will not be liable for any consequences resulting from the use of this publication.

www.philips.com/luminaires



Philips Lighting, North America Corporation 200 Franklin Square Drive, Somerset, NJ 08873 Tel. 855-486-2216

Philips Lighting Canada Ltd., 281 Hillmount Rd, Markham, ON, Canada L6C 2S3 Tel. 800-668-9008