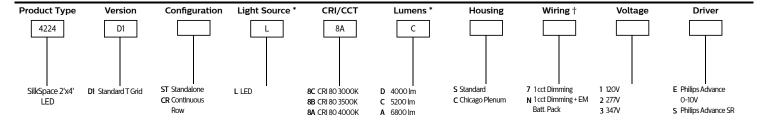


Philips Ledalite SilkSpace LED recessed combines LED Light Guide technology and Ledalite's revolutionary MesoOptics technology to deliver discrete, comfortable lighting with great performance and ultra low-glare.

Ordering guide



Upgrades & Accessories Please indicate with c	heck mark.		Integrat	ed Controls Please indicate with check mark.
Drywall Kit Trim Mount Flex Whip (6' length)				Response Daylight Sensor Single Zone (DS) Philips Actilume Occupancy Sensor (DO) (includes field commissionable daylight
		N		sensor) SpaceWise DT Occupancy & Daylight Sensor (SZ)
Can be mounted to wood frame or with hanger wire				(32)









^{*} Nominal values within a range. Consult photometry data for exact color temp, lumens & distribution.
† Not all wiring types are available with all configurations. Consult Philips Ledalite for a complete list of available options.

SilkSpace

2'x4', 5200 lm 4000K

Housing

Sides and center spine: precision aluminum extrusion; end caps, back housing and driver cover: die-formed, 20 gauge cold-rolled steel, pre and post painted. Available in white. Multiple wire entrances are available (top or side) to allow continuous row mounting of fixtures.

Electrical

Factory pre-wired with driver safety disconnects. Dimming enabled as standard: 0-10V (1-100%). Philips Advance Xitanium Sensor Ready (SR), 5-100% (for SpaceWise). Output is Class 2 rated. Consult factory for a list of other options. LED boards and drivers are easily field replaceable, if required.

Lumen Maintenance

Lumen maintenance of the LEDs has been tested by the manufacturer in accordance with IESNA LM-80-08. At an ambient temperature of 25°C, the LED lumen maintenance expectation is L80(12K)>72,000h according to IES TM-21-11 Addendum A Reported methodology.

Controls

Available with the following integrated controls: Response daylight sensor (for single zone). Philips Actilume occupancy sensor (includes field commissionable daylight). SpaceWise DT occupancy & daylight sensor w/ advanced grouping & dwell time. SpaceWise DT commissioning via Android phone and Philips Field App. Compatible dimming wireless wall switches are available. For more information, please refer to www.philips.com/spacewise

Weight

Maximum 28lbs (2x4); 21lbs (1x4); 15lbs (2x2).

Mounting

Fixtures are factory pre-wired and tested for all circuits and emergency battery packs. Compatible with 15/16" lay-in acoustical ceilings using exposed grid suspension (NEMA type G). For 9/16" slot T-grid ceilings, fixture will sit 5/16" above bottom of Tee. Optional armored cable flex whips are supplied in 6' lengths.

Warranty

Five-year luminaire limited warranty including LED boards and driver.

USA: http://www.usa.lighting.philips.com/support/support/warranty

Canada: http://www.lighting.philips.ca/support/support/warranty

Certifications

SilkSpace luminaires are DesignLights Consortium® qualified. Please see the DLC QPL list for exact catalog numbers (http://www.designlights.org/QPL)

Environment

Rated for dry & damp locations in operating in ambient temperatures of 25 $\!\!\!\!\!\!\!^{\circ}\text{C}.$

General Notes

Many luminaire components, such as reflectors, refractors, lenses, sockets, lamp holders, and LEDs are made from various types of plastics which can be adversely affected by airborne contaminants. If sulfur based chemicals, petroleum based products, cleaning solutions, or other contaminants are expected in the intended area of use, consult factory for compatibility. Damage caused by sulfur, chlorine, petroleum based solution or other contaminants are not covered under warranty.

Optical System

The optical system is comprised of arrays of LEDs edgelighting a low profile light guide panel. The microstructured surface of the light guide panel optimizes the light extraction creating a homogenously luminous appearance. Light is the controlled by MesoOptics film suppressing the high-angle light creating an ultra low-glare bat-wing distribution.

Approvals

Certified to UL, CSA & IES Standards. City of Chicago Approved CCEA (housing option C).

Due to continuing product improvements, Philips Ledalite reserves the right to change the specifications without notice.

Options and Details

Mounting

Integrates with most common T-Grid ceiling types



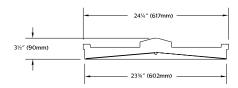
Works with 9/16" & 15/16" flat T-Grid ceilings

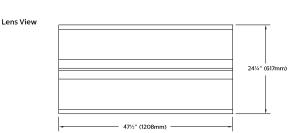
Flat T-Grid



Can also be used with slot T-Grid ceilings. For 9/16" slot T-grid ceilings, fixture will sit 5/16" above bottom of T-Bar.

Cross Section



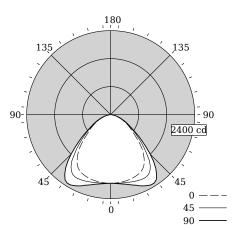





SilkSpace

2'x4', 5200 lm 4000K

Photometry



0% Up / 100% Down



Total Output	5575 lm
Efficacy	119.9 lm/W
ССТ	3787K
CRI	82
Distribution	0% Up / 100% Down
Spacing Criteria (0/90°)	1.37/1.65
UGR	17.3

UGR values measured at 4Hx8H, 0.25H

Fixture photometry has been conducted in accordance with IESNA LM-79-08

IES files for this and other photometric options can be downloaded online at www.lightingproducts.philips.com

Candela Distribution

Vertical	Horizontal Angle Zonal							
Angle	0	22.5	45	67.5	90	Lumens		
0	1988	1988	1988	1988	1988	0		
5	1984	1981	1991	1998	2005	190		
15	1963	1974	2019	2063	2084	574		
25	1910	1949	2069	2193	2243	958		
35	1762	1832	2031	2240	2318	1259		
45	1285	1341	1503	1679	1755	1158		
55	749	771	837	910	947	764		
65	397	403	423	442	467	430		
75	167	170	181	190	197	196		
85	31	33	39	43	46	46		
90	0	0	0	0	0	0		
95	0	0	0	0	0	0		
105	0	0	0	0	0	0		
115	0	0	0	0	0	0		
125	0	0	0	0	0	0		
135	0	0	0	0	0	0		
145	0	0	0	0	0	0		
155	0	0	0	0	0	0		
165	0	0	0	0	0	0		
175	0	0	0	0	0	0		
180	0	0	0	0	0	0		

Coefficients of Utilization (%)

RCR	Ceiling:		8	00			70			50		0
KCK	Wall:	70	50	30	10	70	50	30	50	30	10	0
0		119	119	119	119	116	116	116	111	111	111	100
1		110	106	102	99	108	104	100	100	97	94	87
2		101	94	88	83	99	92	87	89	84	80	74
3		93	84	76	70	91	82	75	79	73	68	64
4		86	75	67	60	84	73	66	71	64	59	56
5		79	67	59	53	77	66	58	64	57	52	49
6		73	61	52	46	71	60	52	58	51	46	43
7		68	55	47	41	66	54	46	53	46	40	38
8		63	50	42	37	62	50	42	48	41	36	34
9		59	46	38	33	58	46	38	44	38	33	31
10		55	43	35	30	54	42	35	41	34	30	28

Avg. Luminance (cd/m2)

Vertical	Ho	orizontal Ang	gle
Angle	0	45	90
55	1905	2129	2411
65	1370	1460	1613
75	941	1021	1109
85	523	647	775

Electrical Specifications

Input Voltage	120V	277V
Input Power	46.5W	46.0W
Input Current	0.39A	0.17A
Power Factor	0.995	0.954
Total Harm. Distortion	6.1%	10.5%

Tested values – contact technical support for rated values. Off-state power zero unless certain controls are specified.

With SpaceWise DT, standby power <0.5W (120V) or <0.8W (277V).

© 2016 Philips Lighting Holding B.V. All rights reserved. Philips reserves the right to make changes in specifications and/or to discontinue any product at any time without notice or obligation and will not be liable for any consequences resulting from the use of this publication.

www.philips.com/luminaires



Philips Lighting, North America Corporation 200 Franklin Square Drive, Somerset, NJ 08873 Tel. 855-486-2216

Philips Lighting Canada Ltd., 281 Hillmount Rd, Markham, ON, Canada L6C 2S3 Tel. 800-668-9008