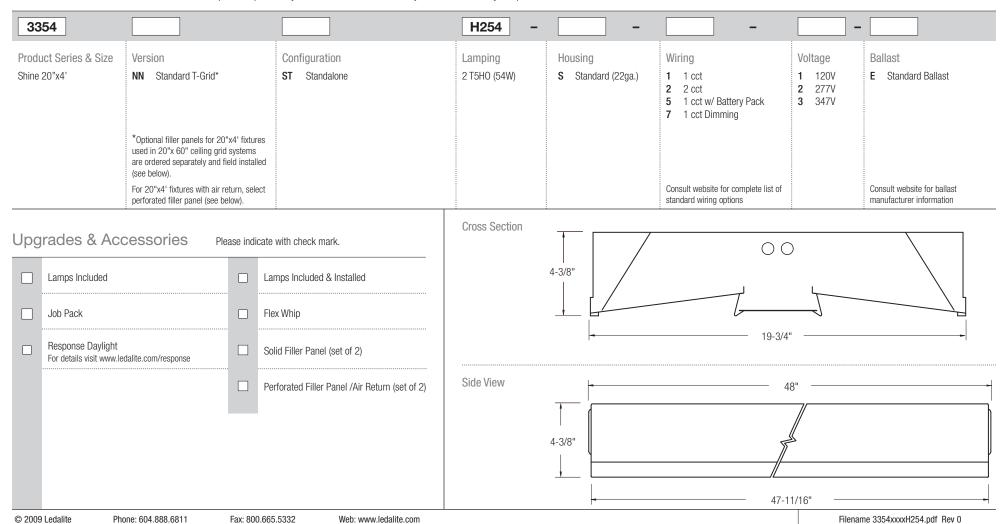
| Shine™           | LEDALITE | Project Name |  |
|------------------|----------|--------------|--|
| Recessed         |          | Spec Type    |  |
| 20"x4'           |          | Notes        |  |
| 2 T5HO           |          |              |  |
| alrwave Response |          |              |  |

Order Guide Some combinations of product options may not be available. Consult factory for assistance with your specification.



## Shine™

| Recessed |  |
|----------|--|
| 20"x4'   |  |
| 2 T5HO   |  |



# Photometry

#### Report Summary

9901718 Report # Filename Efficiency

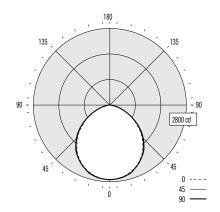
3354D1H254.jes 75.7%

**Spacing Criteria** 

1.22 @ 0° along 1.24 @ 90° across

#### Candela Distribution

| Vertical<br>Angle | 0    | Zonal<br>Lumens |      |      |      |      |
|-------------------|------|-----------------|------|------|------|------|
| 0                 | 2723 | 2723            | 2723 | 2723 | 2723 |      |
| 5                 | 2704 | 2710            | 2706 | 2713 | 2711 | 262  |
| 15                | 2596 | 2605            | 2610 | 2631 | 2626 | 736  |
| 25                | 2394 | 2404            | 2422 | 2430 | 2413 | 1112 |
| 35                | 2081 | 2121            | 2107 | 2141 | 2132 | 1321 |
| 45                | 1662 | 1713            | 1694 | 1759 | 1730 | 1323 |
| 55                | 1173 | 1246            | 1211 | 1299 | 1239 | 1109 |
| 65                | 726  | 760             | 728  | 784  | 726  | 746  |
| 75                | 342  | 366             | 318  | 333  | 302  | 358  |
| 85                | 61   | 70              | 45   | 56   | 38   | 72   |
| 90                | 0    | 0               | 0    | 0    | 0    |      |



#### Coefficients of Utilization (%)

| Ceiling: |    | 8  | 0  |    |    | 70 |    |    | 50 |    | 0  |
|----------|----|----|----|----|----|----|----|----|----|----|----|
| Wall:    | 70 | 50 | 30 | 10 | 70 | 50 | 30 | 50 | 30 | 10 | 0  |
| 0 RCR    | 90 | 90 | 90 | 90 | 88 | 88 | 88 | 84 | 84 | 84 | 75 |
| 1        | 83 | 79 | 76 | 74 | 81 | 78 | 75 | 74 | 72 | 70 | 64 |
| 2        | 75 | 70 | 65 | 61 | 74 | 68 | 64 | 66 | 62 | 59 | 54 |
| 3        | 69 | 61 | 56 | 51 | 67 | 60 | 55 | 58 | 53 | 49 | 46 |
| 4        | 63 | 55 | 48 | 43 | 62 | 54 | 48 | 52 | 47 | 42 | 40 |
| 5        | 58 | 49 | 42 | 37 | 57 | 48 | 42 | 46 | 41 | 37 | 34 |
| 6        | 54 | 44 | 37 | 33 | 52 | 43 | 37 | 42 | 36 | 32 | 30 |
| 7        | 50 | 40 | 33 | 29 | 49 | 39 | 33 | 38 | 33 | 29 | 27 |
| 8        | 46 | 36 | 30 | 26 | 45 | 36 | 30 | 35 | 29 | 26 | 24 |
| 9        | 43 | 33 | 27 | 23 | 42 | 33 | 27 | 32 | 27 | 23 | 21 |
| 10       | 41 | 31 | 25 | 21 | 40 | 30 | 25 | 30 | 25 | 21 | 19 |

Based on a floor reflectance of 0.2

## Avg. Luminance (cd/m²)

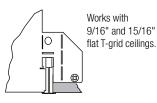
| Vertical | Horizontal Angle |      |      |  |  |  |  |
|----------|------------------|------|------|--|--|--|--|
| Angle    | 0                | 45   | 90   |  |  |  |  |
| 55       | 3575             | 3691 | 3777 |  |  |  |  |
| 65       | 3003             | 3012 | 3003 |  |  |  |  |
| 75       | 2310             | 2148 | 2040 |  |  |  |  |
| 85       | 1224             | 903  | 762  |  |  |  |  |

IES files for this and other photometric options can be downloaded online at www.ledalite.com

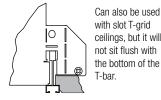
## Additional Information

#### Mounting

Integrates with most common T-bar ceiling types.



Flat T-Grid



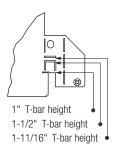
Slot T-Grid

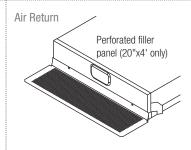
with slot T-grid ceilings, but it will not sit flush with the bottom of the T-bar.

Note: Optional filler panels for 20"x4' fixtures used in 20"x 60" ceiling grid systems are ordered separately and field installed. For 20"x4" fixtures with air return select perforated filler panel (see below).

#### Ceiling Types

Integrated mounting tabs can be field-adjusted to various T-bar ceiling heights for fastening directly to the T-bar grid and/or tied-off to the building structure.





The air return version features a perforated filler panel at the end of the fixture. As a result, the installation method of the air return version is different to the standard version, and the fixture cannot be installed in continuous rows.

# **Specifications**

Due to continuing product improvements, Ledalite reserves the right to change specifications without notice.

#### Housing

Die-formed, post-painted, 22 gauge cold-rolled steel. Wire entrances are positioned on the side of the housing to allow easy wiring access for the installer. Multiple wire entrances are available on top or side to allow continuous row mounting of fixtures. Maintenance can be performed from below the ceiling without tools. No hardware is visible. Available with optional field installed filler panels (solid or perforated).

#### Weight

Maximum 40 lbs.

#### Optical System

Optical system consists of highly reflective painted interior reflectors and three flat acrylic lenses with 95% transmittance.

#### Mounting

Fixture is compatible with most common T-bar ceiling types. Integrated tabs are provided for different T-grid heights.

Works with 9/16" and 15/16" standard T-grid ceiling systems. Can also be used with slot T-grid ceiling systems but fixture will be slightly regressed above the T-bar.

#### **Ballast**

Electronic. Supplied with pre-installed ballast disconnects as per national electric codes.

#### Wiring

Fixtures are factory pre-wired and tested for all circuits and emergency battery packs; all leads pulled to a side access with cover plate. Optional armored cable flex whips are supplied in 6' lengths. Armored cable flex connectors are supplied in 9' lengths for standard master/satellite configurations.

#### Air Return

Available for 20"x4' only via perforated filler panel (see above).

### Approvals

Certified to UL & CSA Standards.

Housing and Frame: Post-painted, high quality powder coat. Available in white.

© 2009 Ledalite Phone: 604.888.6811 Fax: 800.665.5332 Web: www.ledalite.com Filename 3354xxxxH254.pdf Rev 0