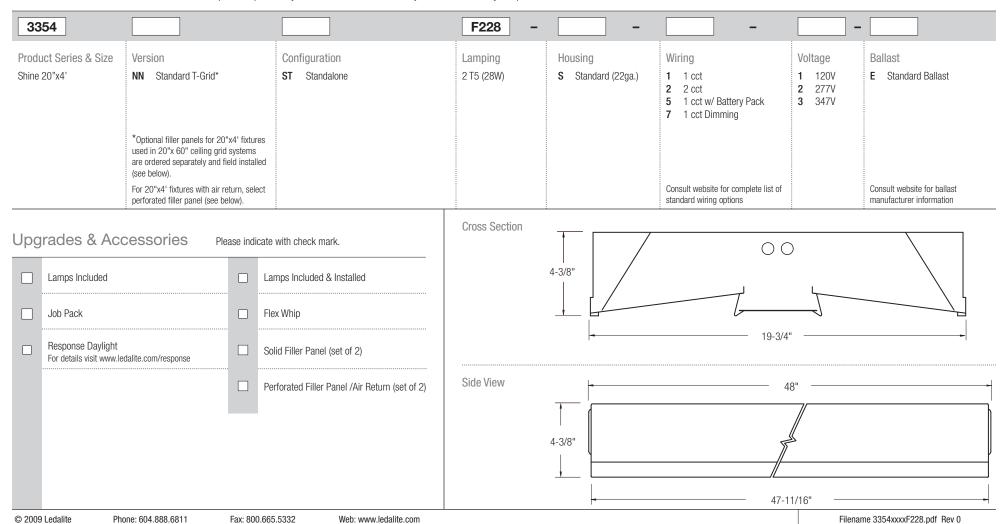
Shine™	LEDALITE	Project Name	
Recessed		. Spec Type	
20"x4'		Notes	
2 T5			
alrwave RESPONSE®			

Order Guide Some combinations of product options may not be available. Consult factory for assistance with your specification.



# Shine™

Recessed
20"x4'
2 T5



# Photometry

### Report Summary

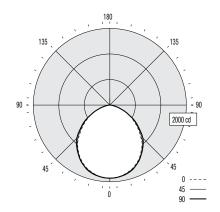
9901759 Report # Filename 3354D1F228.jes **Spacing Criteria** 

1.21 @ 0° along 1.23 @ 90° across

Efficiency 83.6%

# Candela Distribution

Vertical Angle	0	Zonal Lumens				
0	1910	1910	1910	1910	1910	
5	1895	1898	1896	1902	1901	184
15	1813	1829	1824	1842	1837	517
25	1666	1692	1680	1703	1690	778
35	1435	1470	1457	1493	1473	918
45	1134	1188	1170	1226	1220	913
55	796	861	828	886	864	758
65	490	527	497	522	493	506
75	220	243	216	218	194	234
85	37	43	24	33	26	44
90	0	0	0	0	0	



#### Coefficients of Utilization (%)

Ceiling: Wall:	70	50	0 30	10	70	70 50	30	50	50 30	10	0 0
0 RCR	99	99	99	99	97	97	97	93	93	93	83
1	92	88	85	82	89	86	83	82	80	78	71
2	84	77	72	67	82	76	71	73	69	65	60
3	77	68	62	57	75	67	61	64	59	55	51
4	70	61	54	48	68	60	53	58	52	47	44
5	65	54	47	42	63	53	47	52	46	41	38
6	60	49	42	37	58	48	41	47	41	36	34
7	56	45	37	32	54	44	37	43	36	32	30
8	52	41	34	29	50	40	33	39	33	29	27
9	48	37	31	26	47	37	30	36	30	26	24
10	45	34	28	24	44	34	28	33	27	23	22

Based on a floor reflectance of 0.2

## Avg. Luminance (cd/m²)

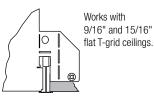
Vertical	Horizontal Angle						
Angle	0	45	90				
55	2426	2524	2634				
65	2027	2056	2040				
75	1486	1459	1310				
85	742	481	522				

IES files for this and other photometric options can be downloaded online at www.ledalite.com

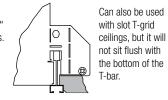
## Additional Information

#### Mounting

Integrates with most common T-bar ceiling types.



Flat T-Grid



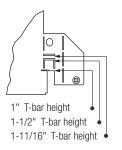
Slot T-Grid

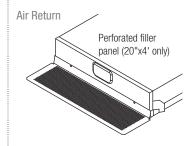
the bottom of the T-bar.

Note: Optional filler panels for 20"x4' fixtures used in 20"x 60" ceiling grid systems are ordered separately and field installed. For 20"x4" fixtures with air return select perforated filler panel (see below).

#### Ceiling Types

Integrated mounting tabs can be field-adjusted to various T-bar ceiling heights for fastening directly to the T-bar grid and/or tied-off to the building structure.





The air return version features a perforated filler panel at the end of the fixture. As a result, the installation method of the air return version is different to the standard version, and the fixture cannot be installed in continuous rows.

# Specifications

Due to continuing product improvements, Ledalite reserves the right to change specifications without notice.

#### Housing

Die-formed, post-painted, 22 gauge cold-rolled steel. Wire entrances are positioned on the side of the housing to allow easy wiring access for the installer. Multiple wire entrances are available on top or side to allow continuous row mounting of fixtures. Maintenance can be performed from below the ceiling without tools. No hardware is visible. Available with optional field installed filler panels (solid or perforated).

#### Weight

Maximum 40 lbs.

#### Optical System

Optical system consists of highly reflective painted interior reflectors and three flat acrylic lenses with 95% transmittance.

#### Mounting

Fixture is compatible with most common T-bar ceiling types. Integrated tabs are provided for different T-grid heights.

Works with 9/16" and 15/16" standard T-grid ceiling systems. Can also be used with slot T-grid ceiling systems but fixture will be slightly regressed above the T-bar.

#### **Ballast**

Electronic. Supplied with pre-installed ballast disconnects as per national electric codes.

#### Wiring

Fixtures are factory pre-wired and tested for all circuits and emergency battery packs; all leads pulled to a side access with cover plate. Optional armored cable flex whips are supplied in 6' lengths. Armored cable flex connectors are supplied in 9' lengths for standard master/satellite configurations.

#### Air Return

Available for 20"x4' only via perforated filler panel (see above).

### Approvals

Certified to UL & CSA Standards.

Housing and Frame: Post-painted, high quality powder coat. Available in white.

© 2009 Ledalite Phone: 604.888.6811 Fax: 800.665.5332 Web: www.ledalite.com Filename 3354xxxxF228.pdf Rev 0