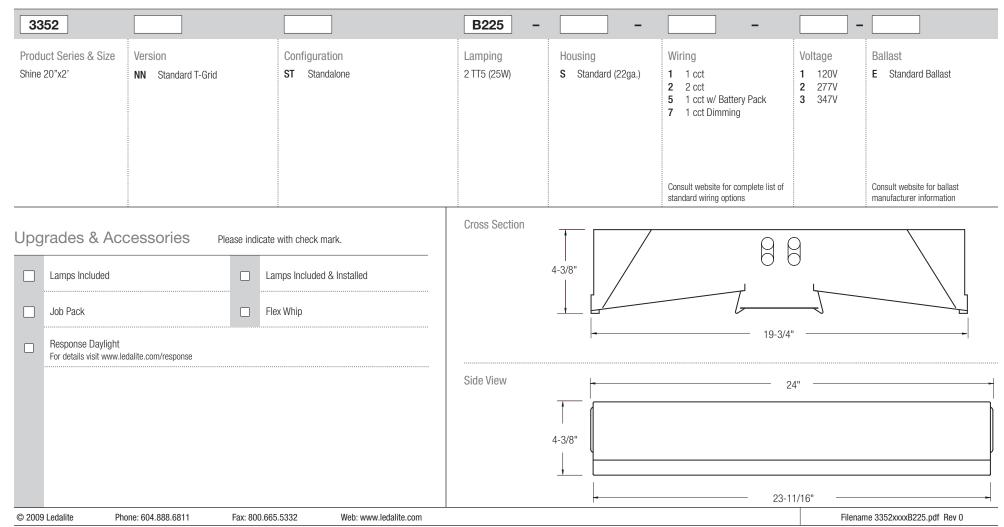
Shine™	LEDALITE	
Recessed	•	Spec Type
20"x2'		Notes
2 TT5 (25W)		
ajrwave" RESPONSE°		

Order Guide Some combinations of product options may not be available. Consult factory for assistance with your specification.



# Shine™

Recessed	
20"x2'	
2 TT5 (25\M)	



# Photometry

### Report Summary

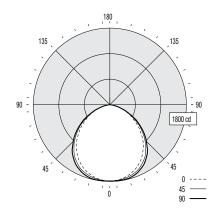
9901748 Report # Filename 3352D1B225.jes **Spacing Criteria** 

1.22 @ 0° along 1.31 @ 90° across

Efficiency 91.6%

## Candela Distribution

Vertical Angle	0	Zonal Lumens				
0	1793	1793	1793	1793	1793	
5	1781	1783	1787	1794	1796	173
15	1710	1721	1745	1775	1783	493
25	1570	1600	1645	1681	1684	755
35	1353	1402	1456	1504	1503	903
45	1078	1141	1166	1228	1214	900
55	763	827	845	890	879	753
65	470	500	496	547	512	504
75	213	228	212	229	209	235
85	40	41	27	38	25	46
90	0	0	0	0	0	



### Coefficients of Utilization (%)

Ceiling: Wall:	70	8 50	0 30	10	70	70 50	30	50	50 30	10	0 0
0 RCR	109	109	109	109	106	106	106	101	101	101	91
1	100	96	93	89	98	94	91	90	88	85	78
2	92	84	79	74	89	83	77	80	75	71	66
3	84	75	67	62	82	73	66	70	65	60	56
4	77	66	58	53	75	65	58	63	56	51	48
5	71	59	51	45	69	58	51	56	50	45	42
6	65	53	45	40	64	53	45	51	44	39	37
7	61	48	41	35	59	48	40	46	40	35	32
8	56	44	37	31	55	44	36	42	36	31	29
9	53	41	33	28	51	40	33	39	32	28	26
10	49	37	30	26	48	37	30	36	30	25	24

Based on a floor reflectance of 0.2

# Avg. Luminance (cd/m²)

Vertical Angle	Hor 0	Horizontal Angle 0 45 90						
55	4699	5204	5414					
65	3929	4146	4280					
75	2907	2894	2853					
85	1621	1094	1013					

IES files for this and other photometric options can be downloaded online at www.ledalite.com

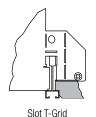
# Additional Information

### Mounting

Integrates with most common T-bar ceiling types.



Works with 9/16" and 15/16" flat T-grid ceilings.

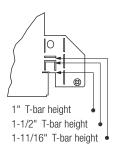


Can also be used with slot T-grid ceilings, but it will not sit flush with the bottom of the T-bar.

Flat T-Grid

### Ceiling Types

Integrated mounting tabs can be field-adjusted to various T-bar ceiling heights for fastening directly to the T-bar grid and/or tied-off to the building structure.



# **Specifications**

Due to continuing product improvements, Ledalite reserves the right to change specifications without notice.

### Housing

Die-formed, post-painted, 22 gauge cold-rolled steel. Wire entrances are positioned on the side of the housing to allow easy wiring access for the installer. Multiple wire entrances are available on top or side to allow continuous row mounting of fixtures. Maintenance can be performed from below the ceiling without tools. No hardware is visible.

### Weight

Maximum 23 lbs.

### Optical System

Optical system consists of highly reflective painted interior reflectors and three flat acrylic lenses with 95% transmittance.

#### Mounting

Fixture is compatible with most common T-bar ceiling types. Integrated tabs are provided for different T-grid heights.

Works with 9/16" and 15/16" standard T-grid ceiling systems. Can also be used with slot T-grid ceiling systems but fixture will be slightly regressed above the T-bar.

### **Ballast**

Electronic. Supplied with pre-installed ballast disconnect as per national electric codes.

### Wiring

Fixtures are factory pre-wired and tested for all circuits and emergency battery packs; all leads pulled to a side access with cover plate. Optional armored cable flex whips are supplied in 6' lengths. Armored cable flex connectors are supplied in 9' lengths for standard master/satellite configurations.

### **Approvals**

Certified to UL & CSA Standards.

Housing and Frame: Post-painted, high quality powder coat. Available in white.

Filename 3352xxxxB225.pdf Rev 0 © 2009 Ledalite Phone: 604.888.6811 Fax: 800.665.5332 Web: www.ledalite.com