Are you ready to jump?

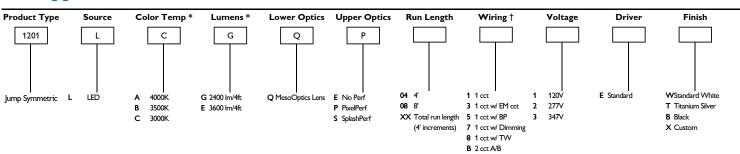
DIRECT, RIBBED MESOOPTICS LENS - PIXELPERF CRI >80 3000K, 2400 lm/4ft

Project:

•		
Spec Type:		
Catalog No:	1201LCGQP	
Qty		

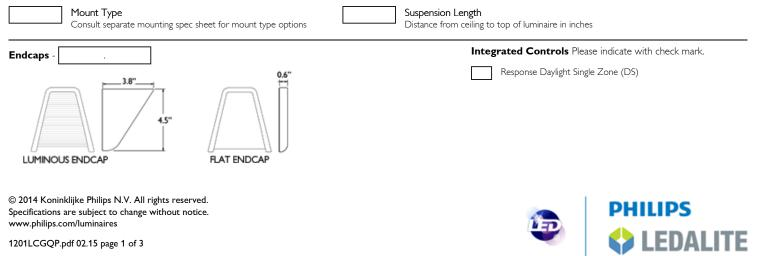
Line Notes:

Ordering guide



* Nominal values within a range. Consult ies file for exact color temp and lumens † Consult website for complete list of standard wiring options

Mounting Hardware



JUMP SUSPENDED LED





JUMP SUSPENDED LED

Values per 4ft unit

IESNA LM-79:2008

IES files for this and other

downloaded online at www.lightingproducts.philips.com

photometric options can be

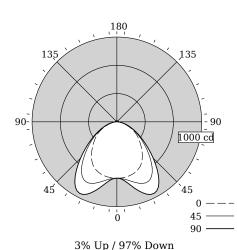
Fixture photometry has been

conducted by an NVLAP accredited testing laboratory in accordance with

Lumen maintenance of the LEDs has been tested by the manufacturer in accordance with IESNA LM-80:2008

DIRECT, RIBBED MESOOPTICS LENS - PIXELPERF

Photometry



Total Output	2178 lm				
Efficacy	77.2 lm/W				
ССТ	3080K				
CRI	82				
R9	16				
Distribution	3% Up / 97% Down				
Spacing Criteria (0/90/180°)	1.26/1.68/NA				
Meets RP-1-04 recommendations for VDT-Normal spaces					

Candela Distribution

Philos Ledalte ED lighting facts 2178 Light Output (Lumens) Watts 28.2 Lumens per Watt (Efficacy) 77 Color Accuracy 82 3080 (Bright White) ight Color 2700 3000K 4500K 6500K Warranty** Yes All results, except LED Lumen Maintenance, are according to IESNA LM-79-2006: Approved Method for the Electrical and Photometric Teating of Solid-State Lighting. The U.S. Department of Energy (DOE) verifies product test data and results. ** See www.lightingfacts.com/products for details. Registration Number: F462-VJDPA5 (8/12/2013) Model Number: 12x1LOGQx Type: Other

Vertical		Zonal				
Angle	0	22.5	45	67.5	90	Lumens
0	665	665	665	665	665	0
5	664	661	672	679	680	65
15	648	668	732	789	811	208
25	609	663	795	906	945	360
35	522	587	727	829	865	440
45	403	443	529	586	606	398
55	297	312	346	368	375	306
65	187	192	205	212	214	202
75	86	90	98	103	105	104
85	20	25	30	31	31	33
90	0	5	11	15	17	0
95	0	6	11	16	18	11
105	1	6	12	16	18	12
115	2	7	12	16	17	11
125	3	7	12	15	16	10
135	4	7	11	14	15	8
145	5	6	10	12	13	6
155	5	6	8	10	10	4
165	6	6	7	7	7	2
175	6	6	6	6	6	1
180	6	6	6	6	6	0

Electrical Specifications

Input Voltage	120V				
Input Power	28.2W				
Input Current	0.2A				
Power Factor	0.983				
Tested values – contact technical support for rated values. Off-state power zero unless certain controls are specified.					

Coefficients of Utilization (%)

DCD	Ceiling:		8	0			70			50	
RCR	Wall:	70	50	30	10	70	50	30	50	30	10
0		118	118	118	118	115	115	115	109	109	109
1		109	104	100	97	106	102	98	97	94	91
2		100	92	85	80	97	90	84	86	81	77
3		91	81	74	67	89	79	72	76	70	65
4		84	72	64	58	81	71	63	68	61	56
5		77	65	56	50	75	64	56	61	54	49
6		71	59	50	44	69	57	49	55	48	43
7		66	53	45	39	64	52	44	50	43	38
8		62	48	40	34	60	48	40	46	39	34
9		58	44	36	31	56	44	36	42	35	31
10		54	41	33	28	52	40	33	39	32	28

Avg. Luminance (cd/m2)

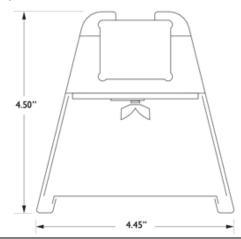
Vertical	Horizontal Angle							
Angle	0	45	- 90					
55	4137	3312	3239					
65	3444	2267	2079					
75	2447	1330	1207					
85	1340	549	453					

2014 Koninklijke Philips N.V. All rights reserved. Specifications are subject to change without notice. www.philips.com/luminaires

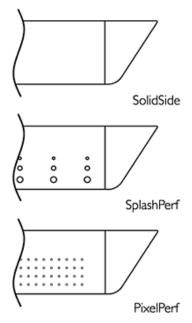
JUMP SUSPENDED LED

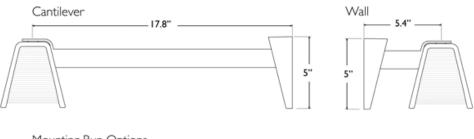
DIRECT, RIBBED MESOOPTICS LENS - PIXELPERF

Options and Details

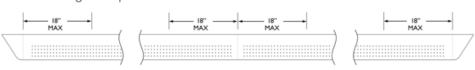












Housing

20 gauge cold-rolled steel precision formed and welded with optional perforated patterns.

Weight

Maximum 3.5lb/ft.

Optical System

White light emitted from the LED sources passes through a biconvex lens where it is internally reflected and laterally refocused. Light is then redirected by Miro Silver reflectors and exits through the optical lens assembly. The optical lens assembly consists of an acrylic extrusion with a ribbed profile holding a layer of MesoOptics film. MesoOptics homogenizes the light and color to ensure consistency while controlling high angle glare and creating an optical batwing distribution.

Standard Driver

Dimming: 0-10V, 5-100%. Output is Class 2 rated.

Lumen Maintenance

At an ambient temperature of 25°C, the LED lumen maintenance expectation is L_{80} (12k) >60,000 hrs.

Mounting

Variable position mounts are supplied for each joint and end. The mounts can be installed up to 18" from joints and end locations. Tamper-resistant aircraft cable grippers provide infinite vertical adjustment capability. Aircraft cable, crimp and cable gripper are independently tested to meet stringent safety requirements.

Joints

Self-aligning joining system with hands-free pre-joining wire access.

Endcaps

Endcaps are diecast aluminum, available in luminous sculpted (standard) or flat (optional).

Electrical

Factory pre-wired to section ends with quick-wire connectors.

Approvals

Certified to UL, CSA and IES standards.

Finish

High quality powder coated, available in matte white, black or titanium silver. Other factory and custom colors available on request.

Environment

Rated for dry or damp locations in operating ambient temperatures 0-40°C (32-104°F). Certain luminaire components may be adversely affected by contaminants. Damage caused by sulfur, chlorine, petroleum based solutions or other contaminants are not covered under warranty.

Due to continuing product improvements, Philips Ledalite reserves the right to change the specifications without notice.



©2014 Koninklijke Philips N.V. All rights reserved. Specifications are subject to change without notice. www.philips.com/luminaires

1201LCGQP.pdf 02.15 page 3 of 3

Philips Lighting North America Corporation 200 Franklin Square Drive Somerset, NJ 08873 Phone: 855-486-2216 Philips Lighting Company 281 Hillmount Road Markham ON, Canada L6C 2S3 Phone: 800-668-9008