Are you ready to jump?

DIRECT ASYMMETRIC, RIBBED MESOOPTICS LENS -PIXELPERF

CRI >80 3500K, 2400 lm/4ft

Project:

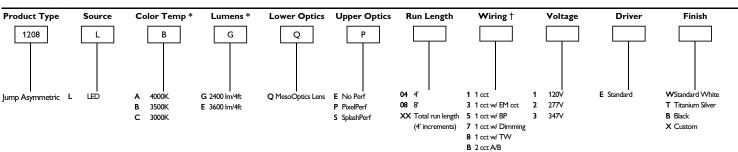
Spec Type:

Catalog No: 1208LBGQP

Qty

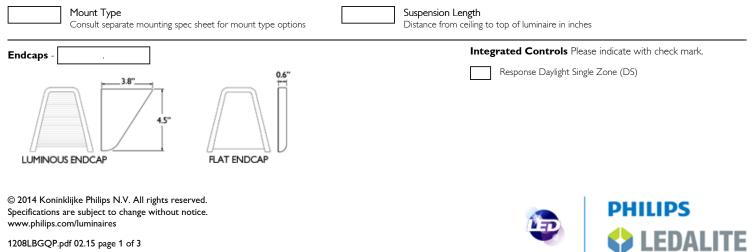
Line Notes:

Ordering guide



* Nominal values within a range. Consult ies file for exact color temp and lumens † Consult website for complete list of standard wiring options

Mounting Hardware



JUMP SUSPENDED ASYMMETRIC LED



mesoOptics alfwave response

JUMP SUSPENDED ASYMMETRIC LED

DIRECT ASYMMETRIC, RIBBED MESOOPTICS LENS - PIXELPERF

Photometry

ED

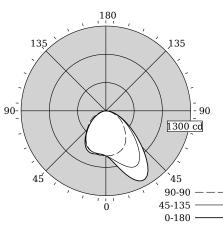
Watts

ight Cole

Warranty**

3000K

Registration Number: F462-7W42BB (8/9/2013) Model Number: 12x8L8GQx Type: Other



Total Output	2120 lm			
Efficacy	76.5 lm/W			
ССТ	3487K			
CRI	84			
R9	22			
Distribution	1% Up / 99% Down			
Spacing Criteria (0/90/180°)	1.84/1.25/1.30			
Meets RP-1-04 recommendations for VDT-Normal spaces				

Zonal

Lumens

Candela Distribution

Vertical

Angle

1% Up / 99% Down 25 35 55 Philos Ledalte 🗰 🖬 🔜 🗰 🗰 75 85 90 lighting facts 105 Light Output (Lumens) 27.7 135 Lumens per Watt (Efficacy) Color Accuracy 3487 (Bright White) Bright W 4500K 6500K Yes All results, except LED Lumen Mainten ance, are ac ording to IESNA LM-79-2008 Approved Method for the Electrical and Photometric Testing of Solid-State Lighting The U.S. Department of Energy (DOE) verifies product test data and results. ** See www.lightingfacts.com/products for details.

Horizontal Angle 45 90 135

Electrical Specifications

Input Voltage	120V				
Input Power	27.7W				
Input Current	0.2A				
Power Factor	0.983				
Tested values – contact technical support for rated values. Off-state power zero unless certain controls are specified.					

Values per 4ft unit

Fixture photometry has been conducted by an NVLAP accredited testing laboratory in accordance with IESNA LM-79:2008

Lumen maintenance of the LEDs has been tested by the manufacturer in accordance with IESNA LM-80:2008

IES files for this and other photometric options can be downloaded online at www.lightingproducts.philips.com

Coefficients of Utilization (%)

DCD	Ceiling:	80			70		50				
RCR	Wall:	70	50	30	10	70	50	30	50	30	10
0		119	119	119	119	116	116	116	111	111	111
1		109	105	101	98	107	103	99	98	95	93
2		100	93	86	81	98	91	85	87	82	78
3		92	82	74	68	89	80	73	77	71	66
4		84	73	65	58	82	72	64	69	62	57
5		78	66	57	51	76	64	56	62	55	50
6		72	59	51	44	70	58	50	56	49	44
7		67	54	45	39	65	53	45	51	44	39
8		62	49	41	35	61	48	40	47	40	35
9		58	45	37	32	57	44	37	43	36	31
10		54	42	34	29	53	41	34	40	33	28

Avg. Luminance (cd/m2)

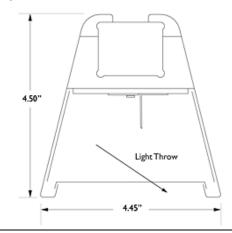
Vertical	Horizontal Angle							
Angle	0	90	180					
55	4103	4193	2220					
65	2603	3537	1437					
75	1471	2532	781					
85	409	1340	205					

$\textcircled{\sc c}$ 2014 Koninklijke Philips N.V. All rights reserved. Specifications are subject to change without notice. www.philips.com/luminaires

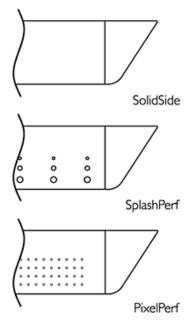
JUMP SUSPENDED ASYMMETRIC LED

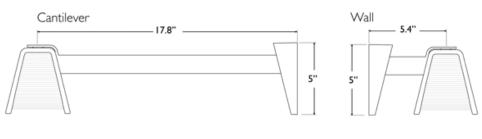
DIRECT ASYMMETRIC, RIBBED MESOOPTICS LENS - PIXELPERF

Options and Details

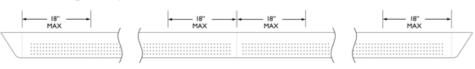












Housing

20 gauge cold-rolled steel precision formed and welded with optional perforated patterns.

Weight

Maximum 3.5lb/ft.

Optical System

White light emitted from the LED sources passes through a biconvex lens where it is internally reflected and laterally refocused. Light is then redirected by Miro Silver reflectors and exits through the optical lens assembly. The optical lens assembly consists of an acrylic extrusion with a ribbed profile holding a layer of MesoOptics film. MesoOptics homogenizes the light and color to ensure consistency while controlling high angle glare and creating an optical batwing distribution.

Standard Driver

Dimming: 0-10V, 5-100%. Output is Class 2 rated.

Lumen Maintenance

At an ambient temperature of 25°C, the LED lumen maintenance expectation is L_{80} (12k) >60,000 hrs.

Mounting

Variable position mounts are supplied for each joint and end. The mounts can be installed up to 18" from joints and end locations. Tamper-resistant aircraft cable grippers provide infinite vertical adjustment capability. Aircraft cable, crimp and cable gripper are independently tested to meet stringent safety requirements.

Joints

Self-aligning joining system with hands-free pre-joining wire access.

Endcaps

Endcaps are diecast aluminum, available in luminous sculpted (standard) or flat (optional).

Electrical

Factory pre-wired to section ends with quick-wire connectors.

Approvals

Certified to UL, CSA and IES standards.

Finish

High quality powder coated, available in matte white, black or titanium silver. Other factory and custom colors available on request.

Environment

Rated for dry or damp locations in operating ambient temperatures 0-40°C (32-104°F). Certain luminaire components may be adversely affected by contaminants. Damage caused by sulfur, chlorine, petroleum based solutions or other contaminants are not covered under warranty.

Due to continuing product improvements, Philips Ledalite reserves the right to change the specifications without notice.



©2014 Koninklijke Philips N.V. All rights reserved. Specifications are subject to change without notice. www.philips.com/luminaires

1208LBGQP.pdf 02.15 page 3 of 3

Philips Lighting North America Corporation 200 Franklin Square Drive Somerset, NJ 08873 Phone: 855-486-2216 Philips Lighting Company 281 Hillmount Road Markham ON, Canada L6C 2S3 Phone: 800-668-9008