Are you ready to jump?

DIRECT ASYMMETRIC, RIBBED MESOOPTICS LENS -SPLASHPERF CRI >80 3000K, 2400 lm/4ft

Project:

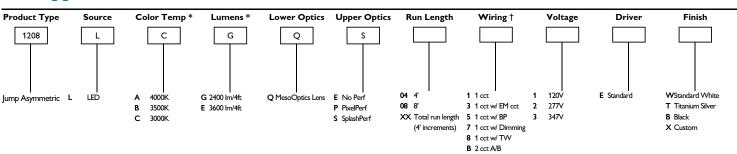
Spec Type:

Catalog No: 1208LCGQS

Qty

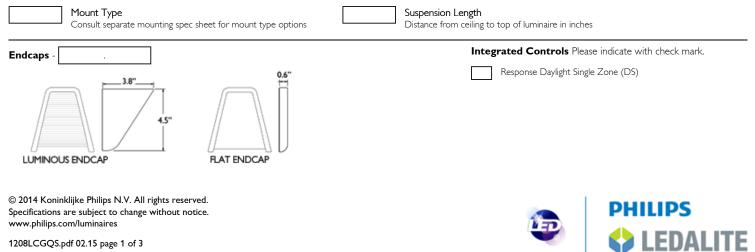
Line Notes:

Ordering guide



* Nominal values within a range. Consult ies file for exact color temp and lumens † Consult website for complete list of standard wiring options

Mounting Hardware



JUMP SUSPENDED ASYMMETRIC LED

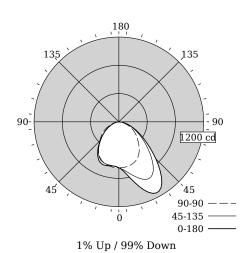


mesoOptics *BIFWOVE RESPONSE*

JUMP SUSPENDED ASYMMETRIC LED

DIRECT ASYMMETRIC, RIBBED MESOOPTICS LENS - SPLASHPERF

Photometry



Total Output	1995 lm			
Efficacy	70.2 lm/W			
ССТ	3080K			
CRI	82			
R9	16			
Distribution	1% Up / 99% Down			
Spacing Criteria (0/90/180°)	1.84/1.25/1.30			
Meets RP-1-04 recommendations for VDT-Normal spaces				

Values per 4ft unit

Fixture photometry has been conducted by an NVLAP accredited testing laboratory in accordance with IESNA LM-79:2008

Lumen maintenance of the LEDs has been tested by the manufacturer in accordance with IESNA LM-80:2008

IES files for this and other photometric options can be downloaded online at www.lightingproducts.philips.com

Candela Distribution

Vertical		Horiz		Zonal		
Angle	0	45	90	135	180	Lumens
0	651	651	651	651	651	0
5	695	679	649	634	630	63
15	896	787	633	624	643	200
25	1116	899	591	600	630	340
35	1060	848	502	504	524	410
45	739	616	384	364	372	371
55	447	397	283	245	242	285
65	252	234	181	144	139	188
75	120	112	84	65	64	95
85	26	30	19	16	13	26
90	11	8	0	0	0	0
95	10	7	0	0	0	3
105	11	7	0	0	0	3
115	10	7	0	0	0	3
125	9	7	0	0	0	3
135	8	6	1	0	0	2
145	7	5	1	0	0	1
155	6	4	1	0	0	1
165	4	4	2	0	0	0
175	2	2	2	1	1	0
180	2	2	2	2	2	0

Coefficients of Utilization (%)

RCR	Ceiling:		8	0			70			50	
NCN	Wall:	70	50	30	10	70	50	30	50	30	10
0		119	119	119	119	116	116	116	111	111	111
1		109	105	101	98	107	103	99	98	95	93
2		100	93	86	81	98	91	85	87	82	78
3		92	82	74	68	89	80	73	77	71	66
4		84	73	65	58	82	72	64	69	62	57
5		78	66	57	51	76	64	56	62	55	50
6		72	59	51	44	70	58	50	56	49	44
7		67	54	45	39	65	53	45	51	44	39
8		62	49	41	35	61	48	40	47	40	35
9		58	45	37	32	57	44	37	43	36	31
10		54	42	34	29	53	41	34	40	33	28

Avg. Luminance (cd/m2)

Vertical	Horizontal Angle				
Angle	0	90	180		
55	3861	3946	2089		
65	2449	3328	1353		
75	1384	2383	735		
85	385	1261	193		

Electrical Specifications

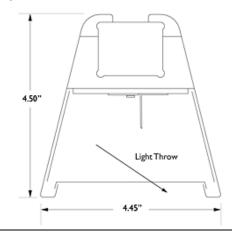
Input Voltage	120V			
Input Power	28.4W			
Input Current	0.2A			
Power Factor	0.983			
Tested values – contact technical support for rated values. Off-state power zero unless certain controls are specified.				

© 2014 Koninklijke Philips N.V. All rights reserved. Specifications are subject to change without notice. www.philips.com/luminaires

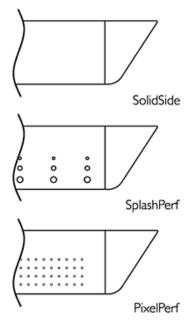
JUMP SUSPENDED ASYMMETRIC LED

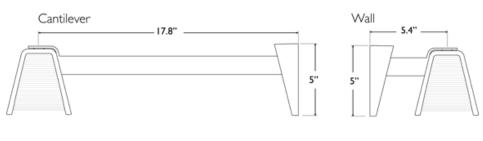
DIRECT ASYMMETRIC, RIBBED MESOOPTICS LENS - SPLASHPERF

Options and Details

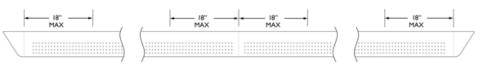








Mounting Run Options



Housing

20 gauge cold-rolled steel precision formed and welded with optional perforated patterns.

Weight

Maximum 3.5lb/ft.

Optical System

White light emitted from the LED sources passes through a biconvex lens where it is internally reflected and laterally refocused. Light is then redirected by Miro Silver reflectors and exits through the optical lens assembly. The optical lens assembly consists of an acrylic extrusion with a ribbed profile holding a layer of MesoOptics film. MesoOptics homogenizes the light and color to ensure consistency while controlling high angle glare and creating an optical batwing distribution.

Standard Driver

Dimming: 0-10V, 5-100%. Output is Class 2 rated.

Lumen Maintenance

At an ambient temperature of 25°C, the LED lumen maintenance expectation is L_{80} (12k) >60,000 hrs.

Mounting

Variable position mounts are supplied for each joint and end. The mounts can be installed up to 18" from joints and end locations. Tamper-resistant aircraft cable grippers provide infinite vertical adjustment capability. Aircraft cable, crimp and cable gripper are independently tested to meet stringent safety requirements.

Joints

Self-aligning joining system with hands-free pre-joining wire access.

Endcaps

Endcaps are diecast aluminum, available in luminous sculpted (standard) or flat (optional).

Electrical

Factory pre-wired to section ends with quick-wire connectors.

Approvals

Certified to UL, CSA and IES standards.

Finish

High quality powder coated, available in matte white, black or titanium silver. Other factory and custom colors available on request.

Environment

Rated for dry or damp locations in operating ambient temperatures 0-40°C (32-104°F). Certain luminaire components may be adversely affected by contaminants. Damage caused by sulfur, chlorine, petroleum based solutions or other contaminants are not covered under warranty.

Due to continuing product improvements, Philips Ledalite reserves the right to change the specifications without notice.



©2014 Koninklijke Philips N.V. All rights reserved. Specifications are subject to change without notice. www.philips.com/luminaires

1208LCGQS.pdf 02.15 page 3 of 3

Philips Lighting North America Corporation 200 Franklin Square Drive Somerset, NJ 08873 Phone: 855-486-2216 Philips Lighting Company 281 Hillmount Road Markham ON, Canada L6C 2S3 Phone: 800-668-9008