Are you read

DIRECT, RIBBED MESOOPTICS LENS - PIXELPERF CRI >80 3000K, 2400 lm/4ft

Project: Spec Type: Catalog No: 1211LCGQP Qty





JUMP

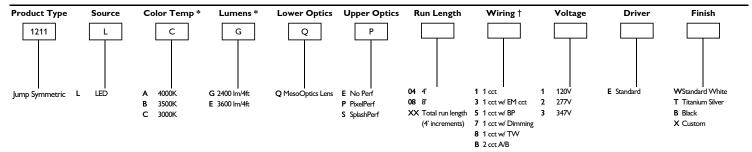






Ordering guide

Line Notes:



* Nominal values within a range. Consult ies file for exact color temp and lumens † Consult website for complete list of standard wiring options

Mounting Hardware

Surface

Consult separate mounting spec sheet for mount type options

Endcaps FLAT ENDCAP LUMINOUS ENDCAP

Integrated Controls Please indicate with check mark.

Response Daylight Single Zone (DS)

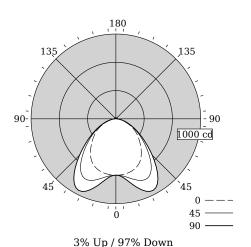
© 2014 Koninklijke Philips N.V. All rights reserved. Specifications are subject to change without notice. www.philips.com/luminaires






JUMPSURFACE LED

Photometry





Total Output	2178 lm			
Efficacy	77.2 lm/W			
ССТ	3080K			
CRI	82			
R9	16			
Distribution	3% Up / 97% Down			
Spacing Criteria (0/90/180°)	1.26/1.68/NA			
Meets RP-1-04 recommendations for VDT-Normal spaces				

Values per 4ft unit

Fixture photometry has been conducted by an NVLAP accredited testing laboratory in accordance with IESNA LM-79:2008

Lumen maintenance of the LEDs has been tested by the manufacturer in accordance with IESNA LM-80:2008

IES files for this and other photometric options can be downloaded online at www.lightingproducts.philips.com

Candela Distribution

Vertical		Zonal				
Angle	0	22.5	45	67.5	90	Lumens
0	665	665	665	665	665	0
5	664	661	672	679	680	65
15	648	668	732	789	811	208
25	609	663	795	906	945	360
35	522	587	727	829	865	440
45	403	443	529	586	606	398
55	297	312	346	368	375	306
65	187	192	205	212	214	202
75	86	90	98	103	105	104
85	20	25	30	31	31	33
90	0	5	11	15	17	0
95	0	6	11	16	18	11
105	1	6	12	16	18	12
115	2	7	12	16	17	11
125	3	7	12	15	16	10
135	4	7	11	14	15	8
145	5	6	10	12	13	6
155	5	6	8	10	10	4
165	6	6	7	7	7	2
175	6	6	6	6	6	1
180	6	6	6	6	6	0

Coefficients of Utilization (%)

D.C.D.	Ceiling:		8	0			70			50	
RCR	Wall:	70	50	30	10	70	50	30	50	30	1
0		118	118	118	118	115	115	115	109	109	10
1		109	104	100	97	106	102	98	97	94	9
2		100	92	85	80	97	90	84	86	81	7
3		91	81	74	67	89	79	72	76	70	6.
4		84	72	64	58	81	71	63	68	61	5
5		77	65	56	50	75	64	56	61	54	4
6		71	59	50	44	69	57	49	55	48	4
7		66	53	45	39	64	52	44	50	43	3
8		62	48	40	34	60	48	40	46	39	3.
9		58	44	36	31	56	44	36	42	35	3
10		54	41	33	28	52	40	33	39	32	2
						-			•		

Avg. Luminance (cd/m2)

Vertical	Horizontal Angle					
Angle	0	45	90			
55	4137	3312	3239			
65	3444	2267	2079			
75	2447	1330	1207			
85	1340	549	453			

Electrical Specifications

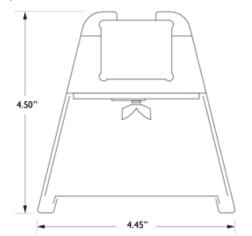
Input Voltage	120V
Input Power	28.2W
Input Current	0.2A
Power Factor	0.983

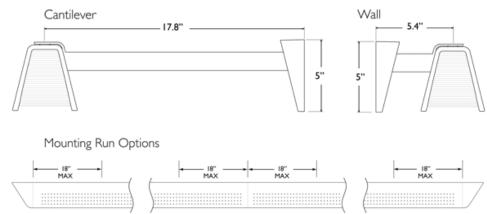
Tested values – contact technical support for rated values. Off-state power zero unless certain controls are specified.

JUMP SURFACE LED

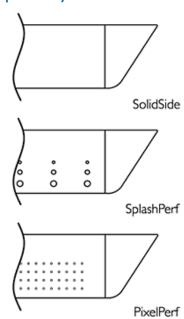
DIRECT. RIBBED MESOOPTICS LENS - PIXELPERF

Options and Details





Optics & Styles



Housing

20 gauge cold-rolled steel precision formed and welded with optional perforated patterns.

Weight

Maximum 3.5lb/ft.

Optical System

White light emitted from the LED sources passes through a biconvex lens where it is internally reflected and laterally refocused. Light is then redirected by Miro Silver reflectors and exits through the optical lens assembly. The optical lens assembly consists of an acrylic extrusion with a ribbed profile holding a layer of MesoOptics film. MesoOptics homogenizes the light and color to ensure consistency while controlling high angle glare and creating an optical batwing distribution.

Standard Driver

Dimming 0-10V, 5-100%. Output is Class 2 rated.

Lumen Maintenance

At an ambient temperature of 25°C, the LED lumen maintenance expectation is L80 (12k) >60,000 hrs.

Mounting

Variable position mounts are supplied for each joint and end. The mounts can be installed up to 18" from joints and end locations. Tamper-resistant aircraft cable grippers provide infinite vertical adjustment capability. Aircraft cable, crimp and cable gripper are independently tested to meet stringent safety requirements.

Joints

Self-aligning joining system with hands-free pre-joining wire access.

Endcaps

Endcaps are diecast aluminum, available in luminous sculpted (standard) or flat (optional).

Electrical

Factory pre-wired to section ends with quick-wire connectors.

Approvals

Certified to UL, CSA and IES standards.

Finish

High quality powder coated, available in matte white, black or titanium silver. Other factory and custom colors available on request.

Environment

Rated for dry or damp locations in operating ambient temperatures 0-40°C (32-104°F). Certain luminaire components may be adversely affected by contaminants. Damage caused by sulfur, chlorine, petroleum based solutions or other contaminants are not covered under warranty.

Due to continuing product improvements, Philips Ledalite reserves the right to change the specifications without notice.

